Leader in Biomolecular Solutions for Life Science

Recombinant Human TNFRSF5/CD40 Protein



Catalog No.: RP01214

Recombinant

Sequence Information

Species Gene ID Swiss Prot Human 958 P25942-1

Tags

C-His

Synonyms

CD40;Bp50;CDW40;TNFRSF5;p50; Bp50; CDW40; TNFRSF5

Product Information

Source Purification
HEK293 cells > 97% by SDSPAGE.

Endotoxin

 $< 0.1 \; \text{EU/}\mu\text{g}$ of the protein by LAL method.

Formulation

Lyophilized from a 0.22 µm filtered solution of PBS, pH 7.4.Contact us for customized product form or formulation.

Reconstitution

Centrifuge the vial before opening. Reconstitute to a concentration of 0.1-0.5 mg/mL in sterile distilled water. Avoid votex or vigorously pipetting the protein. For long term storage, it is recommended to add a carrier protein or stablizer (e.g. 0.1% BSA, 5% HSA, 10% FBS or 5% Trehalose), and aliquot the reconstituted protein solution to minimize free-thaw cycles.

Contact



www.abclonal.com

Background

Basic Information

Description

Recombinant Human TNFRSF5/CD40 Protein is produced by HEK293 cells expression system. The target protein is expressed with sequence (Glu21-Arg193) of human CD40/TNFRSF5 (Accession $\#NP\ 001241.1$) fused with a 6×His tag at the C-terminus.

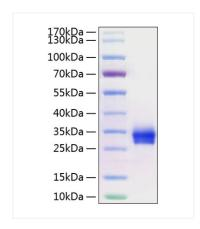
Bio-Activity

Measured by its binding ability in a functional ELISA. Immobilized recombinant human CD40 at 500 ng/mL (100 μ L/well) can bind recombinant human CD40 Ligand \square Biotinylated \square with a linear range of 80-320 ng/mL.

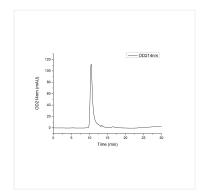
Storage

Store the lyophilized protein at -20°C to -80 °C for long term.
br>After reconstitution, the protein solution is stable at -20 °C for 3 months, at 2-8 °C for up to 1 week. Avoid repeated freeze/thaw cycles.

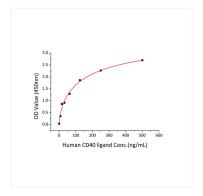
Validation Data



Recombinant Human TNFRSF5/CD40 Protein was determined by SDS-PAGE with Coomassie Blue, showing a band at 30-35 kDa.



The purity of human CD40/TNFRSF5 Protein (Cat.RP01214) was greater than 95% as determined by SEC-HPLC.



Immobilized recombinant human CD40 at 500ng/mL (100 μ L/well) can bind recombinant human CD40 Ligand [Biotinylated] with a linear range of 80-320 ng/mL.